

The Piano Owner's Heads-Up Guide to Important Piano Maintenance

Focus On: Ivory Keyset Restoration





Factors to Consider

PREVIEW COPY ONLY

This copyrighted material is presented for inspection purposes only, and is not intended for copying or publication.

vory restoration simple replacement ith plastic. If ivoe, every ivory hoto) and reglued

with proper techniques (right photo).

Also, if keytops are broken or missing, exact replacements may be impossible. That being said, however, the results of an ivory restoration job can be outstanding. Witness the 'after' picture below when compared to the 'before' picture in the opposite column.

Your information Goes Here

The ivory keytops on your piano are to the point where something could be done to enhance their appearance. I would suggest that a job of ivory keytop restoration should be one option to consider.

A beautiful set of genuine ivory keytops on a vintage piano is becoming more and more of a rarity. Many ivory keysets on older instruments have suffered from wear and tear over the years, and are not particularly attractive. Bringing an original set of ivory back to "factory-fresh" condition is at times possible when done by the professional technician, but it can be very time-consuming, and the techniques involved to do the work correctly are painstaking.

At times, replacement of old ivory with plastic keytops may actually be less expensive and more practical. Consider both options when deciding what sure that you pick the plan

Heads-



If you would like to discuss having the keytops on your piano put back in beautiful condition, contact me at your convenience to set up an appointment. Working together, we can make sure that your piano is maintained correctly for your maximum enjoyment.

Heads-Up Preview

About This Preview Packet

The 24 main topics available for your free personalized promo or newsletter set all come in 2 versions—heads-up and full-length, both of which are shown in this preview packet.

<u>Heads-up versions</u> (see example on previous page) are always 1 page in length and as such are very direct and to the point. These shorter versions work especially well for pianos which have a number of repair issues in that a packet of them can be included with an estimate without creating a perceived overload of information for the owner. For my own business, I print multiple copies of heads-up for every topic covered thus far and carry several of each with me in my briefcase on tuning rounds in case I need to put a packet together. I spend a little more on printing expenses to have them produced on heavy-weight card stock, but the extra expense is well worth it, at least in my opinion—the promos have a very substantial 'feel' about them on the heavier-weight paper.

With a written estimate accompanied by relevant heads-up promos, a well-informed decision can be made more easily at the owner's leisure. This is especially helpful when the decision (to repair or not to repair) involves a discussion between joint owners of the piano—a husband and wife for example. The couple can sit down at the kitchen table together and go over the materials in an informed manner. Also, heads-up promos are great for any situation involving committees. If a half dozen repair topics are involved in a proposed restoration of a church piano, for example, the heads-ups can be passed around among committee members for everyone to become involved in the discussion and decision making.

<u>Full-length versions</u> (see example on following pages) go into enough detail that even your most discriminating customer will be satisfied. For my own use, I've printed off a single copy of each full-length version that I have in a binder which I also carry in my briefcase. Occasionally, I get my binder out if the customer wants more information on the spot. More frequently, however, are situations in which I ask my customer if they would like me to send the full-length copies of the topics concerned via email for further reading and consideration. Quite often customers do opt to see the in-depth materials.

Whichever version of the promos are put to use, the fact is that they work! In my own business, since I have begun giving out promos with estimates, the percentage of clients having recommended repairs done has increased steadily. In 2011, over 90% of the estimates which I gave were followed through with. Before promos, those types of numbers were way beyond what I ever saw. Other users of promos (see testimonials) have experienced similar results. Technicians have reported back that because of the promos, their businesses are doing better than ever before.

But enough about my own experiences and those of other technicians. Try a promo set out for yourself! Pick out a topic for your free promo set, and let us help you start building upon your own success story! **Best wishes to your future!**

Full-Length Preview

The Owner's Guide to Piano Repair

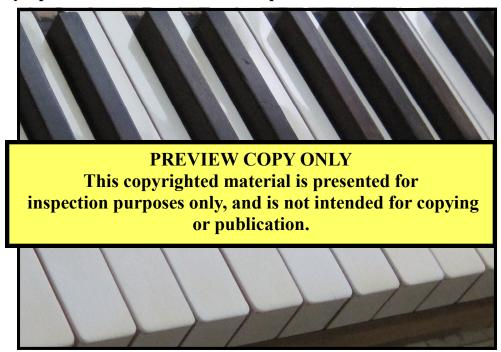


Focus On: Ivory Keyset Restoration

Information provided courtesy of:

Your Contact Information Goes Here A beautiful set of genuine ivory keytops on a vintage piano is becoming more and more of a rarity. Many ivory keysets on older instruments have suffered from wear and tear over the years, and are not particularly attractive. Bringing an original set of ivory back to "factory-fresh" condition is at times possible when done by the professional technician, but it can be very time-consuming, and the techniques involved to do the work correctly are painstaking.

The keytops on your piano are to the point where something could be done to enhance their appearance. I would suggest that a professional job of ivory keytop restoration should be one option to consider.



The following commonly asked questions have been answered to give you the information you need in order to decide whether or not to have me complete this repair on your piano:

What are the other options, if I want a nice looking set of keys?

Oftentimes, owners of older instruments choose to have old, chipped-up or yellowed ivory removed to be professionally replaced with high-quality plastic tops. When done correctly by a qualified technician, such replacement keytops can turn out to be very attractive and durable.

When restoration of original ivory is possible, however, the results can be beautiful. Compare the 'after' shot of the keytops in the photo above, with the 'before' shot of the same set of keys on the cover of this article. Ivory keytops not only look beautiful, but they have a luxuriously silky feel, which plastic tops simply cannot duplicate.

Will restoring the original set of ivory keytops substantially increase the value of my piano?

To be honest, probably not as much as the work will cost. Many pianos, especially older uprights, consoles and spinets, do not bring top dollar in today's market, no matter what the condition. There are just too many "free for the hauling" pianos available on Craigslist and in local shoppers. Ivory restoration could possibly make your instrument easier to sell for a reasonable price, but marking it up substantially (and being able to sell it for an increased value) is unlikely.

While the commercial value of your piano might not increase as much as you would like, if you really love your piano and have no intentions to sell it in the near future, the investment you make to have the work done can give substantial returns in terms of your appreciation for the beauty of your vintage instrument. Pianos built during the age when ivory keytops were the norm are oftentimes gorgeous in sound and appearance, and having genuine ivory covering the keys gives the piano a solid, authentic feel.

Is ivory

PREVIEW COPY ONLY

This copyrighted material is presented for manufa inspection purposes only, and is not intended for copying tic, and or publication.

used to han plasre and

play, plastic keytops are probably a more sensible choice. A determined 2 or 3 year old left alone with a metal Hot Wheels car can wreak havoc on a set of ivory keys in short order.

For a home with no small children ever left unattended in the vicinity of the piano, however, ivory will last indefinitely when given proper care.


Do all ivory keytop restoration jobs cost the same?

Given the difference in condition of keytops to begin with, there is no way to give a set price that will apply to every set of ivory keytops.

For starters, the number of chipped or missing keytops will affect the price. The more tops needing replacement, the more time will need to be spent sorting through my collection of old keytops to find ivories that will blend in.

Also, if a number of the original keytops have popped off or are loose, consideration should be given to how many keytops should be reglued. If tops are coming off already, the safest course of action is to remove them all and reglue the entire set. It is only by doing so that any guarantee can be given about whether the tops will stay on in the future.

Finally, the issue of yellowing may have to be addressed. If the old keytops are severely yellowed, special bleaching techniques will be required to lighten them up. This takes even more time and a high degree of skill.



Can ev

Sometimes the old tvory is in such bad condition (as in the photo above) that restoration of the original ivory is impossible. There are a few technicians around the country with access to legal sources of ivory who can recover old keys with new ivory keytops, but the expense of such work can be extremely high.

Where would the work be done, if the decision was made to restore the ivory keys of our piano? Also, how much would the work cost?

Except in situations where only a simple cleaning is called for, most restoration work of this type would be done in the shop. I would need to remove the keys and possibly the keyframe from the piano to take with me.

Once the keys are returned to the piano, the set of keytops should also be leveled. This work, on a vertical piano at least, is ordinarily done in the home. On a grand piano, the initial leveling might be done in the shop, but usually a more exacting job is done at the piano.

As far as the cost is concerned, I would be glad to give an estimate before the job is begun. Depending on the current condition of your keytops, the time required to complete the job could range from several hours to a day or more. As with any restoration job, my concern is not so much how quickly I can get the work done, but rather how effectively I can work to get the job done right, without having to cost you an excessive amount.

What are the basic techniques used to rejuvenate keytops? Is it something the owner could do himself?

Not if you wish to achieve professional results which mimic a factory job in appearance. The methodology used to restore a keyset is painstaking and one that requires a great commitment to quality. In that my reputation is on the line with every job I complete, my goal is to provide the quality of workmanship to you which will do both your piano and my reputation justice.

My first concern will be to find suitable ivories to fill in for chipped, cracked and missing keytops. Here's where you can help, by making sure you don't have any ivories that have popped off stored away in a drawer or cupboard. Having the original

ivories

job mud

damage




PREVIEW COPY ONLY

This copyrighted material is presented for inspection purposes only, and is not intended for copying or publication.

cled ivory. Exact matching of any replacement ivories with remaining original ivories is usually impossible, in that there are too many variables. However, with proper techniques the new ivories should blend in well with the old, so that differences are not highly noticeable.



Next, any keytop which has been inexpertly glued to the keystick in the past must be removed and prepared properly. Many times an instrument will have ivories which are poorly glued, so that discolorations show through the translucent ivory. The only way to fix this problem is to remove the keytop and scrape the old adhesive off completely to start over with a proper job of gluing.



In situations where keytops are loose to the point where they are popping off unexpectedly, the only real solution is to remove them all, (usually both heads and tails) to reglue with proper methods that will ensure they stay put in the future. This is one potential aspect of the job which would add a great deal of shop time to the job.

PREVIEW COPY ONLY

This copyrighted material is presented for inspection purposes only, and is not intended for copying or publication.

factory when the plano was brand new.

gluing a

done w

will giv

what wa

It is only by treating each individual ivory on your piano with this amount of care that the results can be deemed truly professional. With this type of quality workmanship, you'll have an instrument



which will bring compliments from every guest who sits down to play.

While your keyset is in the shop (if you decide to have me do either the job of ivory keytop restoration or a replacement job with new synthetic keytops), it would be the ideal time to do whatever other work the action or keys of your piano might need. If you wish, I would be happy to write up a comprehensive itemized estimate of all the repairs which would benefit the sound, the touch, or the appearance of your piano.

This is obviously not a decision you'll want to make without giving some serious thought to the options. Please take your time in reviewing this material, and contact me if and when you decide to begin the process.



Another shot of the same set of ivory keytops featured on the front of this article.

"In business to bring your piano to its full potential."

Your Contact Information Goes Here